Hovair Systems

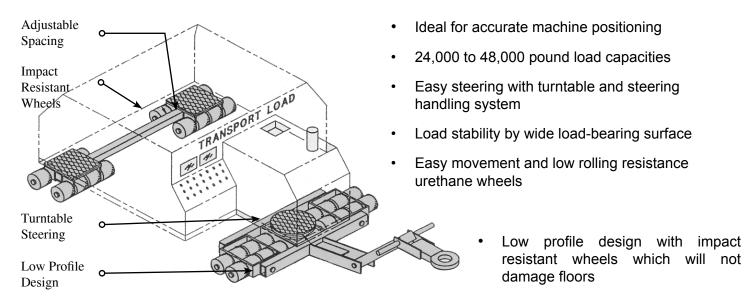
The Load Moving Specialists



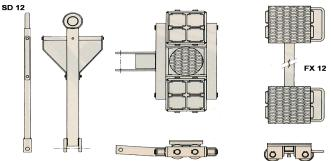
Transport Dollies

Move Machinery and Heavy Industrial Loads with Safety and Ease

THE PERFECT ALTERNATIVE WHEN AIR BEARING TECHNOLOGY IS NOT A VIABLE SOLUTION TO YOUR LOAD MOVING NEEDS



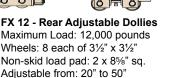
Typical drawings / diagrams showing turntable steering (SD) and rear adjustable (FX) dollies - sold as one of each in a set

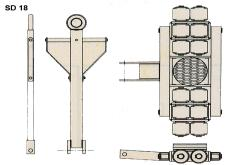


SD 12 - Steerable Dollies Maximum Load: 12,000 pounds Wheels: 8 each of 31/2" x 31/2" Non-skid turntable: 63/4" diameter Overall height: 41/4"

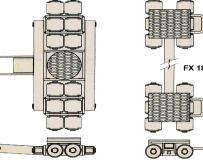
SD 24 - Steerable Dollies Maximum Load: 24,000 pounds Wheels: 16 each of 31/2" x 31/2" Non-skid turntable: 63/4" diameter Overall height: 41/4"

FX 24 - Rear Adjustable Dollies Maximum Load: 24,000 pounds Wheels: 16 each of 31/2" x 31/2" Non-skid load pad: 8% x 8%" sq. Overall Height: 41/4" Adjustable from: 20" to 68"

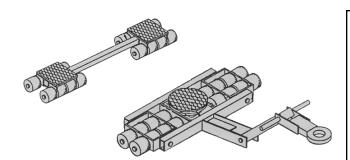




SD 18 - Steerable Dollies Maximum Load: 18,000 pounds Wheels: 12 each of 31/2" x 31/2" Non-skid turntable: 63/4" diameter Overall height: 41/4"



FX 18 - Rear Adjustable Dollies Maximum Load: 18,000 pounds Wheels: 12 each of 31/2" x 31/2" Non-skid load pad: 85%" x 51/4" Adjustable from: 20" to 63"



Please note: all quotes will be for a "dolly set" including both SD and FX units. Dollies shown here have individual load capacities up to 24,000 pounds per FX or SD unit. For total load capacity of any set, add both SD & FX weights together. Example: a dolly 24 set would have a load capacity of 48,000 pounds (24 tons).